

# **PRODUCT SPECIFICATION**



# Part No. : JH-9RGB14G45-S2B High Power LED

# Catalog

1.Product Features	P2
2.Dimensions	P2
3.Absolute Maximum Rating	P3
4.Optical Character	Р3
5.Optical Character Curves	P4
6.Spectrum Curves	P5
7.Viewing Angle Curves	P5
8.Tube Packing	P6
9.Soldering Advice	P7
10.Cautions	P8

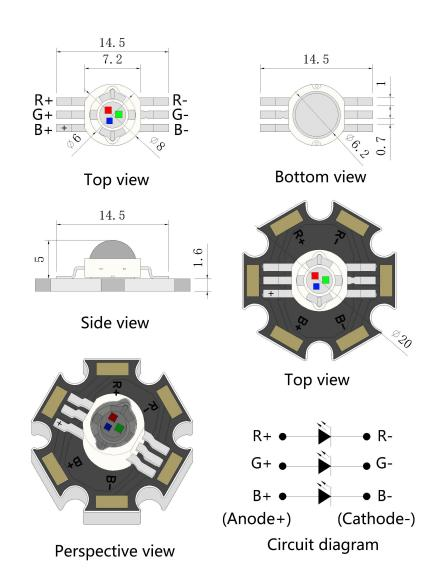


### 1.Product Features

- High Brightness RGB LED
   Round Package
- Viewing Angle 140 Degree
- Transparent Silicone

- Chip Material: InGaN AlGaInP
- RoHS Compliant

#### 2. Dimensions



#### **Notes:**

- 1. All dimensions are in millimeters.
- 2. Tolerance is ±0.1mm unless otherwise noted.



## 3.Absolute Maximum Rating @ Ta=25° C

Parameter	Symbol	Maximum Rating	Unit
Continuous Forward Current	IF	700	mA
Peak Forward Current (1/10 Duty Cycle, 0.1ms Pulse Width)	IFp	1000	mA
Reverse Voltage	VR	5	V
Power Dissipation	PD	3	W
Electrostatic Discharge	ESD	1000	V
Operating Temperature Range	TOPR	-25°C to +80°C	
Storage Temperature Range	TSTG	-35°C to +100°C	
Lead Soldering Temperature	TSOL	260°C	

## 4.Optical Character @ Ta=25° C

Parameter	Symbol	Color	Min.	Тур.	Max.	Unit	Test Condition
Forward Voltage VF		R	2.2	2.4	2.6	V	I <sub>F</sub> =700mA
	VF	G	3.2	3.4	3.6	V	I <sub>F</sub> =700mA
		В	3.2	3.4	3.6	V	I <sub>F</sub> =700mA
		R	100	110	120	Lm	I <sub>F</sub> =700mA
Luminous Flux	Ф	G	160	170	180	Lm	I <sub>F</sub> =700mA
		В	40	50	60	Lm	I <sub>F</sub> =700mA
Dominant Wavelength Wld		R	620	622.5	625	nm	I <sub>F</sub> =700mA
	Wld	G	520	522.5	525	nm	I <sub>F</sub> =700mA
		В	460	462.5	465	nm	I <sub>F</sub> =700mA
Reverse Current	IR				10	μΑ	V <sub>R</sub> =5V
Viewing Angle	201/2				140	deg	I <sub>F</sub> =700mA
Recommend Forward  Current	IF(rec)	RGB			700	mA	

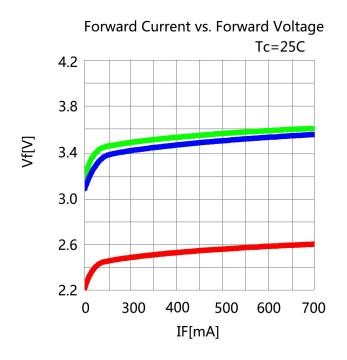
### **Notes:**

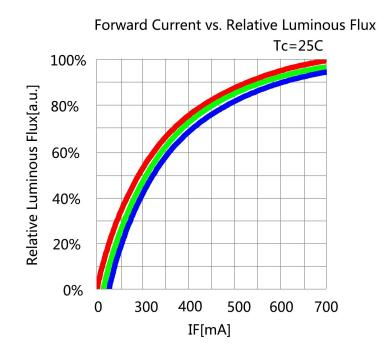
Measurement tolerance of forward voltage  $\pm 0.1 V$ 

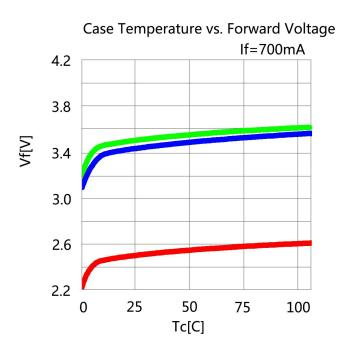


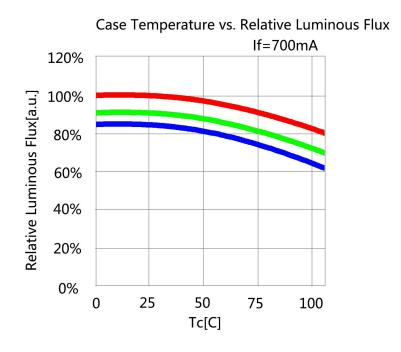
### **5.** Optical Character Curves

(25 ° Ambient Temperature Unless Otherwise Noted)



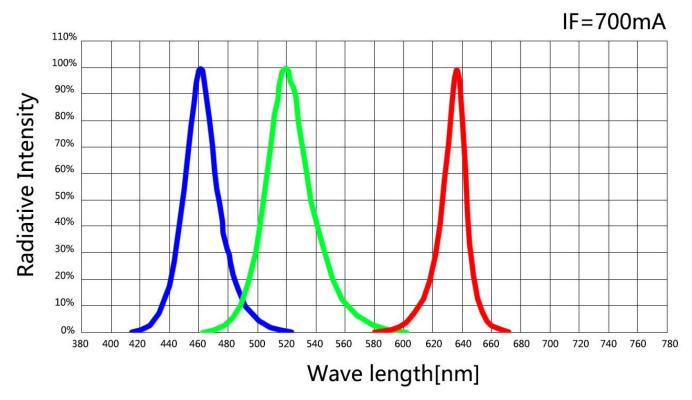




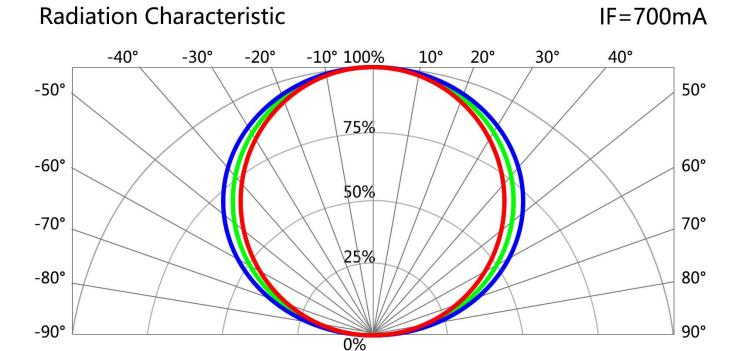




## **6.** Spectrum Curves



### 7. Viewing Angle Curves





### 8. Tube Packing

1. Recommend unpacked LED beads be welded within one day, if not, please vacuumize again and store in an environment of 20-35°C and 30-60% humidity. If can't vacuumize, please store LED beads in moisture proof box, control at  $25^{\circ}$ C + 3°C, humidity 50-60%. If unpacked above 1 week, bake at  $60\pm5^{\circ}$ C for 10-12 hours before weld.



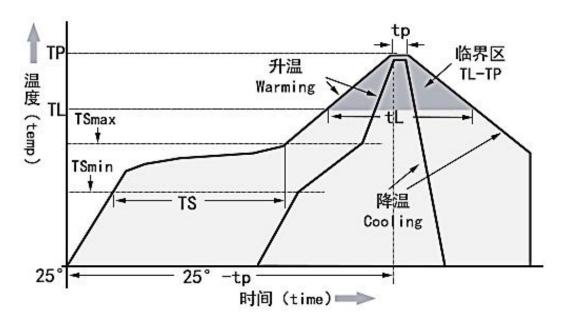
#### **Notes:**

- 1. QTY: 20pcs/Tube
- 2. Tolerance ±0.2mm.
- 3. Package: P/N



### **9.**Soldering Advice

1. When soldering,don't touch the LED appearance gel during,this bad operation will destroy the LED.Moding LED usually use reflow soldering, please refer to the following reflow temperature curve, and recommend the user follow the soldering temperature curve of the solder paste.



Temperature Curve Character	Lead-free solder			
Average heating rate(TSmin to Tp)	最高 3℃/秒			
γ,	Top 3 ℃ / s			
Preheating: Minimum temperature ( TSmin )	90℃			
Preheating: Maximum temperature ( TSmax)	200℃			
Preheating: Time ( TSmin to TSmax)	60-180 s			
Duration above temperature: Temperature TL	240℃			
Duration above temperature: Time tL	60-150 s			
Peak/classification temperature (Tp)	260℃			
Time within 5°C of actual peak temperature (tp)	20-40 s			
Cooling speed	最高 6℃/秒			
	The highest 6 ℃ / s			
T'	最多8分钟			
Time to reach peak temperature at 25℃	8 minutes Max			



#### 10.Cautions

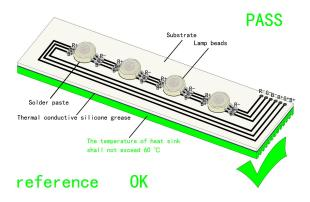
#### 1. Electrostatic Treatment

Do a full range of anti-static measures (such as: anti-static ring, anti-static clothes, machine, equipment grounding wire, etc.)



#### 2. Heat Dissipation

- A. It is recommend to configure reasonable heat dissipation device for the product.
- B. The best working temperature range of the product is 40-60°. It is recommended to control the working temperature of the product within a reasonable range.



#### 3. Installation Conditions

A. Do not exert any pressure on the LED area during the use of the led beads. If the machine is used to take materials, select a suction nozzle of reasonable size, such as below:

