

PRODUCT SPECIFICATION



Part No. : JH-15ZRGBWZY14G45-E2A-MA High Power LED

Catalog	
1.Product Features	P2
2.Dimensions	P2
3.Absolute Maximum Rating	Р3
4.Optical Character	Р3
5.Optical Character Curves	P4
6.Spectrum Curves	P5
7.Viewing Angle Curves	P5
8.Tape&Reel Packing	P6
9.Soldering Advice	P7
10.Cautions	P8

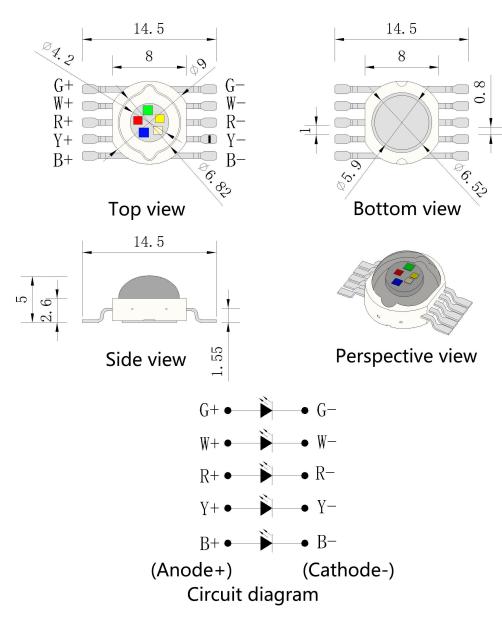


1.Product Features

- High Brightness RGBWY LED
 - Round Package
- Viewing Angle 140 Degree
- Transparent Silicone

2.Dimensions

- Chip Material: InGaN AlGaInP
- RoHS Compliant



Notes:

- 1. All dimensions are in millimeters.
- 2. Tolerance is ±0.1mm unless otherwise noted.



3.Absolute Maximum Rating @ Ta=25° C

Parameter	Symbol	Maximum Rating	Unit	
Continuous Forward Current	IF	500	mA	
Peak Forward Current	IFp	700	mA	
(1/10 Duty Cycle, 0.1ms Pulse Width) Reverse Voltage	VR	5	V	
Power Dissipation	PD	10	W	
Electrostatic Discharge	ESD	1000	V	
Operating Temperature Range	TOPR	-25°C to +80°C		
Storage Temperature Range	TSTG	-35°C to +100°C		
Lead Soldering Temperature	TSOL	260°C		

4.Optical Character @ Ta=25° C

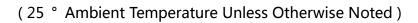
Parameter	Symbol	Color	Min.	Тур.	Max.	Unit	Test Condition
Forward Voltage	VF	G	3.2	3.4	3.6	V	I _F =500mA
		B/ W	3.2	3.4	3.6	V	I _F =500mA
		R/Y	2.2	2.4	2.6	V	I _F =500mA
		G	120	125	130	Lm	I _F =500mA
Luminous Flux Φ	Φ	B /W	40/120	45/125	50/130	Lm	I _F =500mA
	R/Y	60	70	80	Lm	I _F =500mA	
Dominant Wavelength	Wld	G	520	522.5	525	nm	I _F =500mA
		В	460	462.5	465	nm	I _F =500mA
		R/Y	620/587	622.5/590	625/592	nm	I _F =500mA
Colour temperature	Тс	W	6000	7000	8000	К	I _F =500mA
Reverse Current	IR				10	μA	V _R =5V
Viewing Angle	201/2				140	deg	I _F =500mA
Recommend Forward Current	IF(rec)	RGBWY			500	mA	

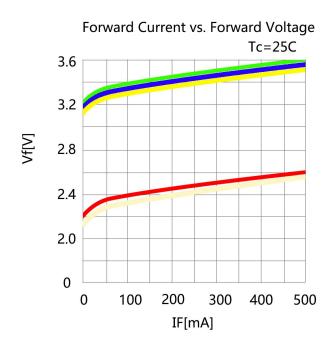
Notes:

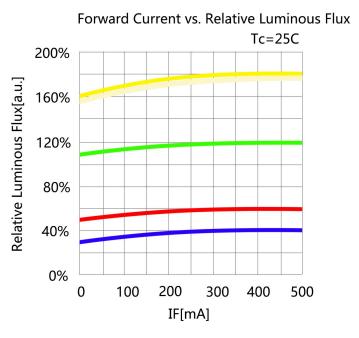
Measurement tolerance of forward voltage $\pm 0.1V$



5. Optical Character Curves

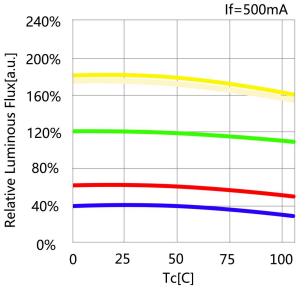






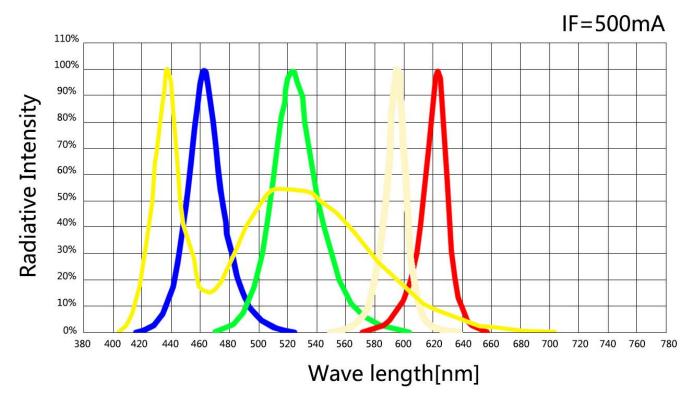
Case Temperature vs. Forward Voltage If=500mA 3.6 3.2 2.8 2.4 2.0 0 0 25 50 75 100Tc[C]

Case Temperature vs. Relative Luminous Flux

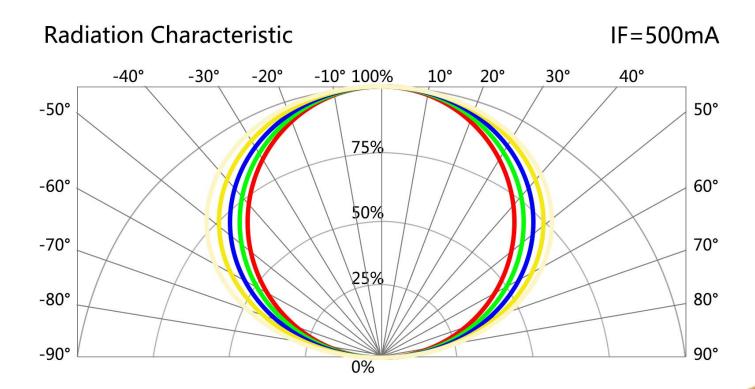




6. Spectrum Curves



7. Viewing Angle Curves

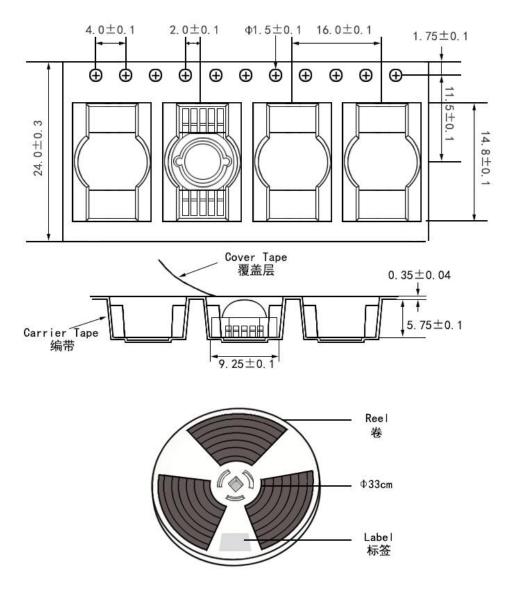


5/8



8.Tape&Reel Packing

1. Recommend unpacked LED beads be welded within one day, if not, please vacuumize again and store in an environment of 20-35°C and 30-60% humidity. If can't vacuumize, please store LED beads in moisture proof box, control at 25°C±3°C, humidity 50-60%. If unpacked above 1week, bake at 60±5°C for 10-12 hours before weld.



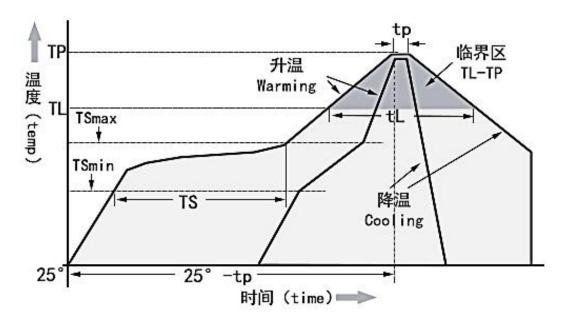
Notes:

- 1. QTY: 700pcs/Reel
- 2. Tolerance ±0.2mm.
- 3. Package: P/N



9.Soldering Advice

1. When soldering,don't touch the LED appearance gel during,this bad operation will destroy the LED.Moding LED usually use reflow soldering, please refer to the following reflow temperature curve , and recommend the user follow the soldering temperature curve of the solder paste.



Temperature Curve Character	Lead-free solder			
Average heating rate(TSmin to Tp)	最高 3℃/秒			
	Top 3 ℃ / s			
Preheating: Minimum temperature (TSmin)	90℃			
Preheating: Maximum temperature (TSmax)	200°C			
Preheating: Time (TSmin to TSmax)	60-180 s			
Duration above temperature: Temperature TL	240°C			
Duration above temperature: Time tL	60-150 s			
Peak/classification temperature (Tp)	260°C			
Time within 5°C of actual peak temperature (tp)	20-40 s			
	最高 6℃/秒			
Cooling speed	The highest 6 $^\circ C$ / s			
	最多8分钟			
Time to reach peak temperature at 25°C	8 minutes Max			

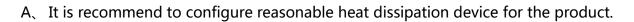


10.Cautions

1. Electrostatic Treatment

Do a full range of anti-static measures (such as: anti-static ring, anti-static clothes, machine, equipment grounding wire, etc.)

2. Heat Dissipation



B. The best working temperature range of the product is 40-60°. It is recommended to control

the working temperature of the product within a reasonable range.

PASS Use of the temperature of heat sink shell not exceed 00 °C

3. Installation Conditions

A、Do not exert any pressure on the LED area during the use of the led beads. If the machine is

used to take materials, select a suction nozzle of reasonable size, such as below:

